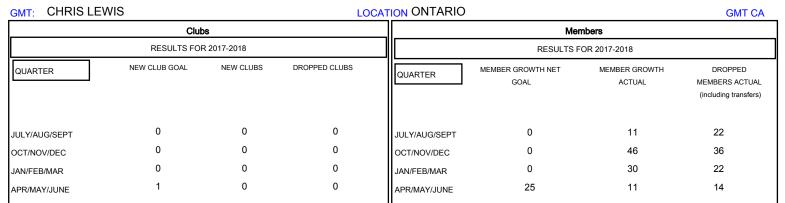
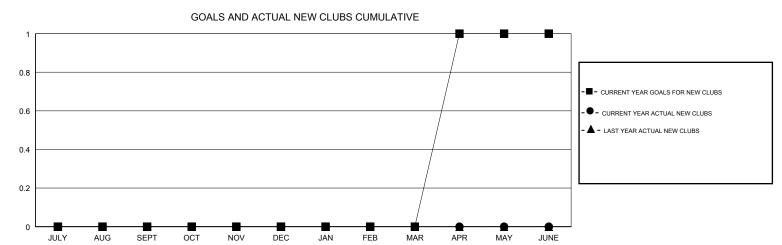


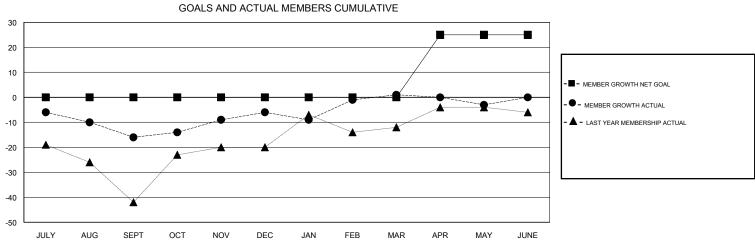
MONTHLY MEMBERSHIP PROGRESS REPORT

District A 2

Results as of: 05/31/2018







DROPPED CLUBS: 0 DROPPED MEMBERS		27 CLUBS OF 41 ADDED 1 OR MORE NEW MEMBERS	GENDER DISTRIBUTION MALE 1,105 (86.87%) FEMALE 167 (13.13%) Women Percentage Fiscal Year Goal: 14%	
DECEASED	25	CLICK HERE FOR CUMULATIVE MEMBERSHIP DATA	TOTAL FAMILY UNIT MEMBERS	123
CLUB CANCELLED OTHER	0 69		FAMILY MEMBERS PAYING HALF DUES	63
TOTAL	94			